REITWAY ENHANCED GLOBAL PROPERTY FUND (MLT) (£) Retail Class MINIMUM DISCLOSURE DOCUMENT

31 August 2024

The Investment Opportunity

The Reitway Enhanced Global Property Fund (MLT) is an investment product that provides investors with a geared exposure to a portfolio of REITs and REIT-like equities.

Investors need to be aware that the gearing magnifies returns (and losses) and is aimed at those seeking geared upside to a Global Property Fund.

The fund is domiciled in Malta, priced daily, and can be entered using USD, GBP and EUR.

In addition, investors benefit from the Reitway Enhanced Global Property Fund (MLT) being a roll up fund, where the excess income earned over and above the cost of the interest is not taxed

Fund objectives

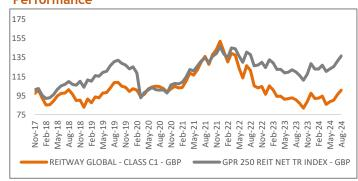
The fund's primary objective is to generate high current income; however, investors will reap the inherent benefits of capital appreciation that come with real estate assets.

Mandate Compliance

The Fund remains within the reporting fund regime as at the date of this report $% \left({{{\rm{T}}_{\rm{T}}}} \right)$

Regulatory

The Fund is managed as a Qualified Investor Hedge Fund according to BN52 of the Collective Investment Schemes Control Act and available to qualified investors only. The Fund prescribes to the principles of best execution and the Risk Management Framework incorporates best practice for the management of liquidity, credit and operational risk **Performance**





Redefining Investment in Listed Property

Fund Facts

Qualified Investor Hedge Fund
Malta
Prescient Fund Services (Ireland) Limited
Deloitte Audit Limited
Sparkasse Bank (Malta)
Reitway Global (Pty) Ltd
27 November 2017
\$4.44 million
1.00
: 1.005
4 462 895
GBP
£ 10 000 or equivalent of R1 million for SA investors
MT7000021440
Daily
Daily before 12:00 (Guernsey)
Daily
1.25% pa
None

Monthly Returns

		Jan	Feb	Mar	Apr	May	Jun	Jul	Aug	Sep	Oct	Nov	Dec	YTD
	Fund %	(5.73)	0.36	2.45	(9.30)	3.30	1.67	6.76	4.67					3.18
2024	Benchmark %	(4.46)	0.01	3.26	(5.09)	2.12	2.00	4.64	4.09					6.23
2023	Fund %	9.34	(4.20)	(6.60)	0.15	(3.44)	0.75	0.93	(2.25)	(4.11)	(5.84)	8.64	9.82	1.29
2023	Benchmark %	6.67	(2.62)	(5.23)	(0.01)	(2.96)	0.59	2.01	(1.71)	(3.05)	(4.46)	5.85	9.43	3.36
2022	Fund %	(7.16)	(7.77)	6.95	(1.26)	(10.05)	(8.34)	11.50	(4.03)	(13.38)	(2.00)	1.42	(7.88)	(36.74)
	Benchmark %	(5.29)	(2.76)	7.72	(0.60)	(5.50)	(4.67)	8.23	(1.93)	(8.54)	0.70	2.19	(4.19)	(14.96)

The full table of historical returns since inception can be viewed on our website: reitwayglobal.com

*Past performance is not a reliable indicator of future performance. Performance is net of fees, before taxes, including imputation credits.

Risks

All investments carry risk. Different strategies may carry different levels of risk depending on the assets that make up the strategy. Assets with the highest long-term returns may also carry the highest level of short-term risk.

Neither returns nor the money you invest in the Fund is guaranteed. Where foreign securities are included in the Fund there may be additional risks such as potential constraints on liquidity and repatriation of funds, macroeconomic risk, political risk, foreign exchange risk, tax risk, settlement risk as well as potential limitations on the availability of market information. Certain investments - including those involving futures, options,

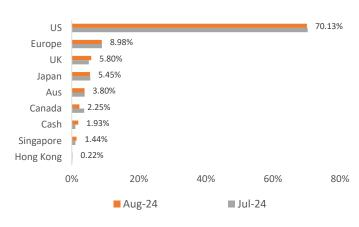
equity swaps, and other derivatives may give rise to substantial risk and might not be suitable for all investors.

Risk Profile* Medium Risk/Medium - High Risk (Property Funds) •This Fund carries exposure to mainly property securities. •Property by nature is a moderate risk/moderate - high risk investment •Where the asset allocation contained in this MDD reflects offshore exposure, the Fund is exposed to currency risks. •The Fund is exposed to interest rate risks and is sensitive to inflation and interest rate cycles. •The Fund is suitable for medium term investment horizons. RISK = LOW RISK = L - M RISK = M - H RISK = HIGH

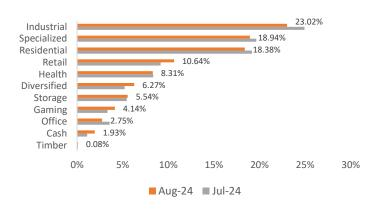


Redefining Investment in Listed Property

Geographic/Currency Diversification



Property Sector Diversification



Top 10 Holdings

Share	Exchange
American Tower Corporation	NYSE
Digital Realty Trust	NYSE
Equinix	NASDAQ
Prologis	NYSE
Public Storage	NYSE
Realty Income	NYSE
Simon Property Group	NYSE
Uniti Group	NYSE
Vici Properties	NYSE
Welltower Inc	NYSE

Fund Contact Details

Administrator | Registry enquiries:

Prescient Fund Services (Ireland) Limited 49 Mount Street Upper, Dublin 2 Ireland Phone: +353 1 676 6959 Email: TA@prescient.ie www.prescient.ie **Custodian** Sparkasse Bank Malta p.l.c 101 Townsquare, Ix-Xatt ta' Qui-si-Sana Sliema SLM3112, Malta Phone: +356 2133 5705 Email: info@sparkasse-bank-malta.com www.sparkasse-bank-malta.com Investment Manager:

Reitway Global (Pty) Ltd 1st Floor, Crystal Towers, Cnr of Century Boulevard and Rialto Rd, Century City, Cape Town, 7441 South Africa Phone: +27 21 551 3688 Email: info@reitwayglobal.com www.reitwayglobal.com

DISCLAIMER: This minimum disclosure document has been prepared to provide you with general information only. In preparing this document, we did not take into account the investment objectives, financial situation or particular needs of any particular person. It is not intended to take the place of professional advice and you should not take action on specific issues in reliance on this information. Neither Reitway Enhanced Global Property Fund (MLT) SICAV plc nor any of its related parties, their employees or directors, provide any warranty of accuracy or reliability in relation to such information or accepts any liability to any person who relies on it. Past performance should not be taken as an indicator of future performance. You should constituent the organized memory of generatives, the entry of the organized form the website www.reitwayglobal.com, by calling +27 21 551 3688 or from your adviser.

Collective Investment Schemes are generally medium to log term investments. The value of participatory interests may go down as well as up. The investment manager does not provide any guarantee either with respect to the capital or the return of a Fund. Different classes of units apply to the Fund and are subject to different fees and charges. The fees and charges for each class are available in the Offering Memorandum. The investment manager has a right to close Funds to new investors in order to manage them more efficiently in accordance with their mandates. Commission and incentives may be paid and if so, will be included in overall costs. Income is re-invested on the re-investment date. Actual investment performance will differ based on the initial fees applicable, the actual investment date and the date of reinvestment of income. Dealing prices are calculated on a net asset value and auditor's fees, bank charges and trustee fees are levied against the Funds. The fund is traded at ruling prices. Performance calculations prior to deduction of applicable taxes. Performance manager and subjects on events and graphs are sourced from information provided by JTC Fund Solutions (Guernsey) Ltd. Performance figures are calculated on a NAV to NAV basis over all reporting periods. The investment performance is for illustrative purposes only. The investment of income is calculated ass of the applicable class of the actual reinvestment date. Prices are published on Bloomberg daily. The Reitway Enhanced Global Property Fund has been approved by the Hand ate Provention purposes only. The indextor of an ordination purposes only. The indextor of an offer to sell services. Authority. None of the information provined purposes only the solution of solutions or opinions expressed in this document constitute an offer to sell or the solutiant of an offer to buy securities. This material is for information purposes only. The Reitway Enhanced Global Property Fund has been approved by the Financial Sector Conduct Authority under sec